

semaINFRA 19

Liquid trapping material for marking PVC floors

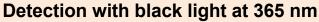




Figure 1
PVC flooring with catching material
Apply the layer evenly with a squeegee
Layer is colourless, odourless, slightly sticky
glossy,

No hazardous substance

Figure 2 Thin layer Red fluorescent under black light






Figure 3
Shoe sole contaminated with the catching material

Figure 4
Shoe profile imprint after contamination





Figure 5
Shoe print on PVC floor after 4 steps






Figure 6
Imprint on carpet
Catch material is transferred to synthetic fibre

Figure 7 shoes ole after approx. 10 steps on cement, lawn and sand





Figure 8
Shoe soles after cleaning with detergent and water, catch material still present.

Removal of the catch material from the floor:

Remove from the floor with cellulose paper / kitchen roll. Then wipe the floor with an aqueous floor cleaning agent.